Technical sheet:

280 TJ

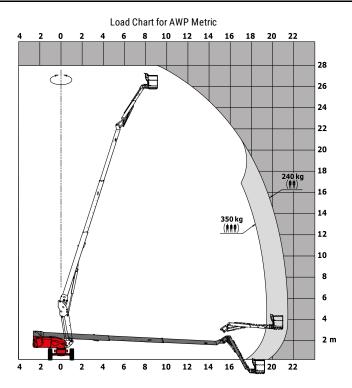




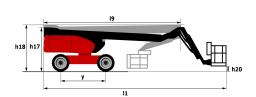
		280 TJ - Created on May 5, 2021 at 9:49:39 AM
Capacities		Metric
Working height	h21	27.73 m
Platform height	h7	25.73 m
Max. outreach	r1	21.45 m
Pendular arm rotation (top / bottom)		+56.8 ° / -62 °
Platform capacity	0	350 kg
urret rotation		360 °
latform rotation (right / left)		90 ° / 90 °
lumber of people (inside / outside)		3 / 2
Veight and dimensions		
latform weight*		16500 kg
Platform dimensions (length x width)	lp / ep	2.3 m x 0.9 m
verall width	b1	2.48 m
verall length	I1	11.36 m
Verall height	h17	2.73 m
Overall length (stowed)	19	8.09 m
verall height (stowed)	h18	2.71 m
loor height (access)	h20	0.4 m
relescopic jib length folded / unfolded	1120	2800 mm / 4300 mm
counterweight offset (turret at 90°)	a7	1.43 m
	b13	1.43 III 1.97 m
nternal turning radius (over tyres)	Wa3	4.35 m
xtemal turning radius		4.35 m 0.41 m
Ground clearance at centre of wheelbase	m2	
Vheelbase	у	2.8 m
erformances		4.51 (1
rive speed - stowed		4.5 km/h
rive speed - raised		0.8 km/h
radeability		40 %
emissible leveling		4 °
/heels		
yres type		Solid Tyres Cured-On
imensions of front wheels / rear wheels		1025 x 365 mm - 1025 x 365 mm
rive wheels (front / rear)		2/2
teering wheels (front / rear)		2/2
raking wheels (front / rear)		2/2
ngine/Battery		
ingine brand / model		Yanmar - 4TNV88C
C. Engine power rating / Power (kW)		46 Hp / 34.3 kW
Aiscellaneous		
round Pressure		21.3 daN/cm²
lydraulic Pressure		400 Bar
lydraulic tank capacity		94 I
uel tank		76 I
loise to environment (LwA)		< 102 dB(A)
/ibration on hands/arms		< 0.5 m/s ²
Standards compliance		
This machine is in compliance with:		European directives: 2006/42/EC- Machinery (revis EN280:2013) - 2004/108/EC (EMC) - 2006/95/EC (Low voltage)

^{*}Varies according to options and standards of the country to which the machine is delivered ** According to "REDUCE cycle" $\,$

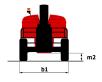
Load chart



Dimensional drawing







Equipment

230V Predisposition

4 simultaneous movements

4 wheel drive

4 wheel steer with crab mode

Audible alarm and illuminated indicator lamp (leveling, overload, lowering)

Backup electrical pump

CAN bus technology

Connected machine

Continuous turret rotation

Dead man pedal

Differential locking on rear axle

Emergency stop button in platform and on frame

Engine on swivel chair

Engine with DPF

Front axle with limited slip

Fuel gauge with low level indicator

Horn in the platform

Hour meter

LED rotating beacon

Large basket with three entries

Oscillating front axle

Remote control for transport

Stop & Go system

Telescopic jib

Turret orientation information

X Y function

Optional

Access control keypad for easy link

Additional storage boxes

Air predisposition

Battery blanket

Battery cut-off Beep on every movement

Beep upon travel

Biodegradable hydraulic oil Easy link with remote lock

Engine Block Heater

Extreme cold oil

Highly capacity battery

Hydraulic oil heater

Large basket 2.30m with lateral door

Lockable fuel cap

Narrow basket 1.80m

Non marking solid tyres

Onboard generator (3,5 or 5 kW)

Panel cradle

Personalized paintwork

Pipe cradle

 ${\sf SPS: Secondary\ protection\ system}$

Safety kit (Hamess + helmet)

Safety valve

Screen protection on the lower box control

Socket 230 V + differential circuit breaker

Spark arrester

Working light





Siège Social 430 rue de l'Aubinière - 44150 Ancenis Cedex - France Tel: +33(0)2 40 09 10 11 - Fax: +33 (0)2 40 09 10 97 www.manitou.com



This brochure describes versions and configuration options for Manitou products which may be fitted with different equipment. The equipment described in this brochure may be standard, optional or not available depending on version. Manitou reserves the right to change the specifications shown and described at any time and without prior warning. The manufacturer is not liable for the specifications given. For more information, contact your Manitou dealer. Non-contractual document. Product descriptions may differ from actual products. List of specifications is not comprehensive. The logos and visual identity of the company are the property of Manitou and may not be used without authorisation. All rights reserved. The photos and diagrams contained in thisbrochure are provided for information only.

MANITOU BF SA - Limited company with board of directors - Share capital: 39,668,399 euros - 857 802 508 RCS Nantes